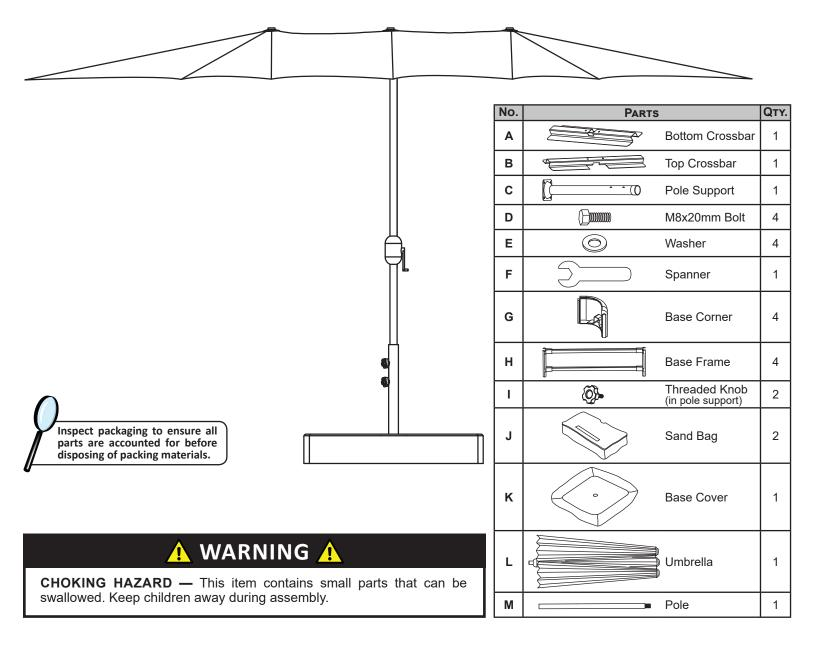
<u>Sunnydaze</u>

Purchase Date: / / Order/Customer Reference Number:

Thank you for choosing Sunnydaze Decor. We stand behind our brand and the quality of the items we sell. Replacement parts or products will be sent at our discretion within the 1-year warranty period. Proof of purchase, with the date of purchase as well as photos of the merchandise defect, must be provided. Photos are used to determine the cause of defects and for future quality control. Register your warranty at https://tiny.cc/SunnydazeWarranty If you have any questions, comments or concerns, feel free to contact us by phone at 833-982-1977, by email: customerservice@sunnydazeContact or via our contact us page at https://tiny.cc/SunnydazeContact

DOUBLE-SIDED PATIO UMBRELLA WITH BASE



() HELPFUL HINT

Sunnydaze Decor advises reading this manual fully, and assembling the umbrella soon after purchase. Check that all parts are accounted for and familiarize yourself with the assembly before beginning.

Save this manual for future reference.

Sunnydaze Decor

••

• •

BEFORE YOU BEGIN...

- The base of this umbrella must be weighted for stability. Minimum total weight required: 150 lbs.
- · Read and understand this manual before assembling and using the product.
- Do not discard any of the packaging until all components and fittings have been accounted for. When discarding packaging, take care and consideration for others and the environment.
- When assembling this umbrella, be aware of the safety of yourself and others.
- Because of the size of this umbrella, assembling it in the area intended for use is recommended.
- Assemble this umbrella on a clean, flat and level surface, e.g., the cardboard packaging.
- Assemble all parts loosely, by hand, before tightening any bolts or fixings.

🕂 IMPORTANT SAFETY INFORMATION 🕂

- · Keep plastic bags away from children or animals.
- · Keep fittings and small parts out of reach of children and animals.
- Do not place components directly onto patios or other abrasive surfaces where they may become damaged.
- Do not use power tools such as a drill, as this may damage the frame or fittings.
- Do not use the umbrella if any parts are missing or broken.
- Do not use the umbrella until all the bolts are securely tightened. Do not overtighten.
- Do not modify or alter the umbrella or base in any way as doing so will void the product warranty.
- Do not climb or stand on any part of the umbrella.
- Do not allow children to play on or around the umbrella.
- Please ensure that visitors are aware of the correct use and operation.
- Do not use your umbrella during inclement weather, including but not limited to, windy conditions, during thunderstorms, heavy rains, or during freezing temperatures.
- Do not leave your umbrella unattended while it is in the raised position.
- Always close the umbrella and secure the sewn-on straps when not in use.
- The stand and weights must always be used, even when the umbrella is used with a table that is equipped with an umbrella hole.
- The umbrella canopy does not provide complete protection from the sun or UV light.

HOW TO... use your double-sided umbrella

- Always use on a firm, flat and level surface.
- Always ensure that the umbrella is set up in its intended position and the metal pin is engaged prior to use.
- This umbrella is designed for private and domestic use only.
- Do not use this product near heat sources such as barbecues, fire pits, candles, torches, lanterns or heaters.

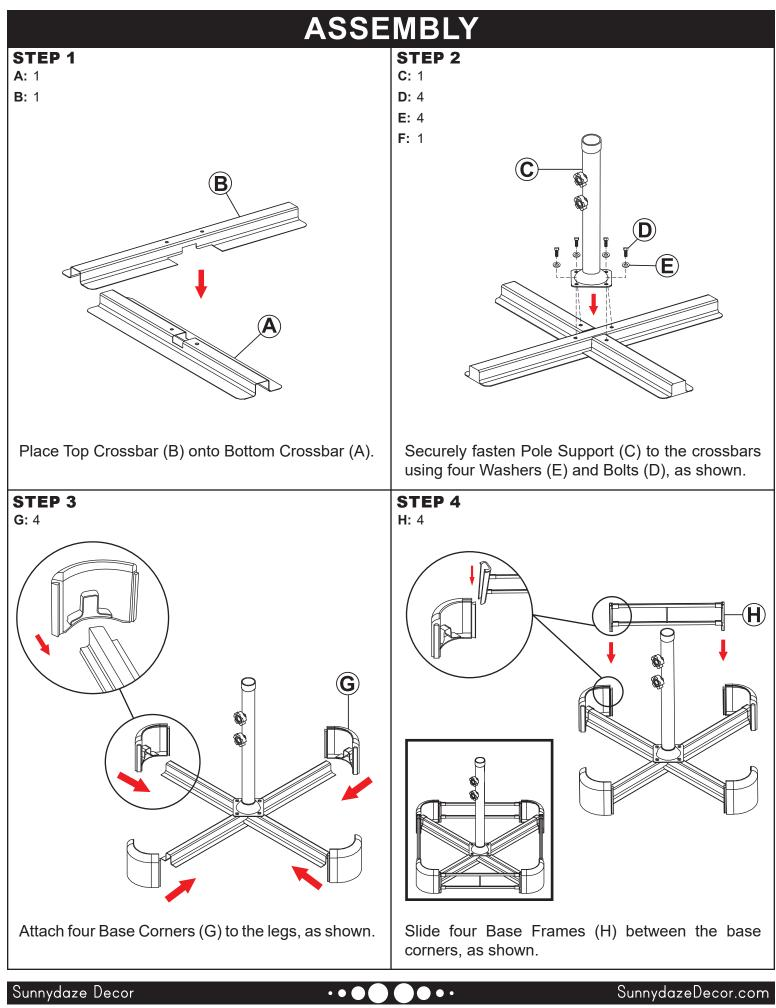
• •

• Care must be taken when opening or closing the umbrella to prevent fingers and clothing from being pinched or trapped.

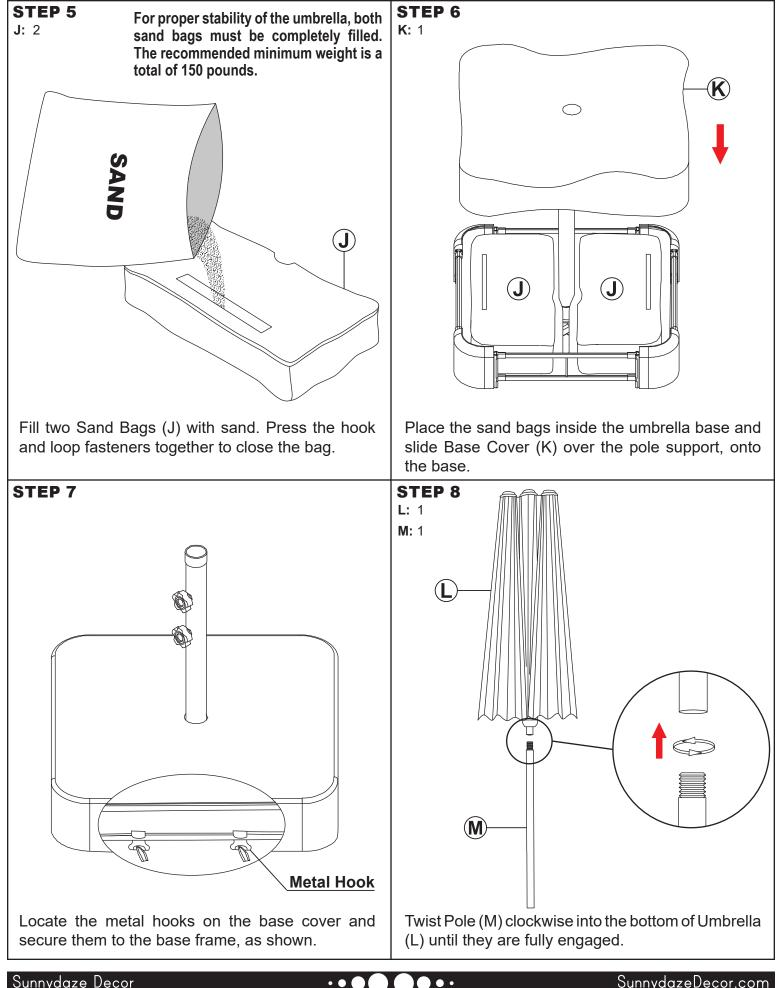
10/2021

• Always ensure that the base is securely fixed and weighted before use.

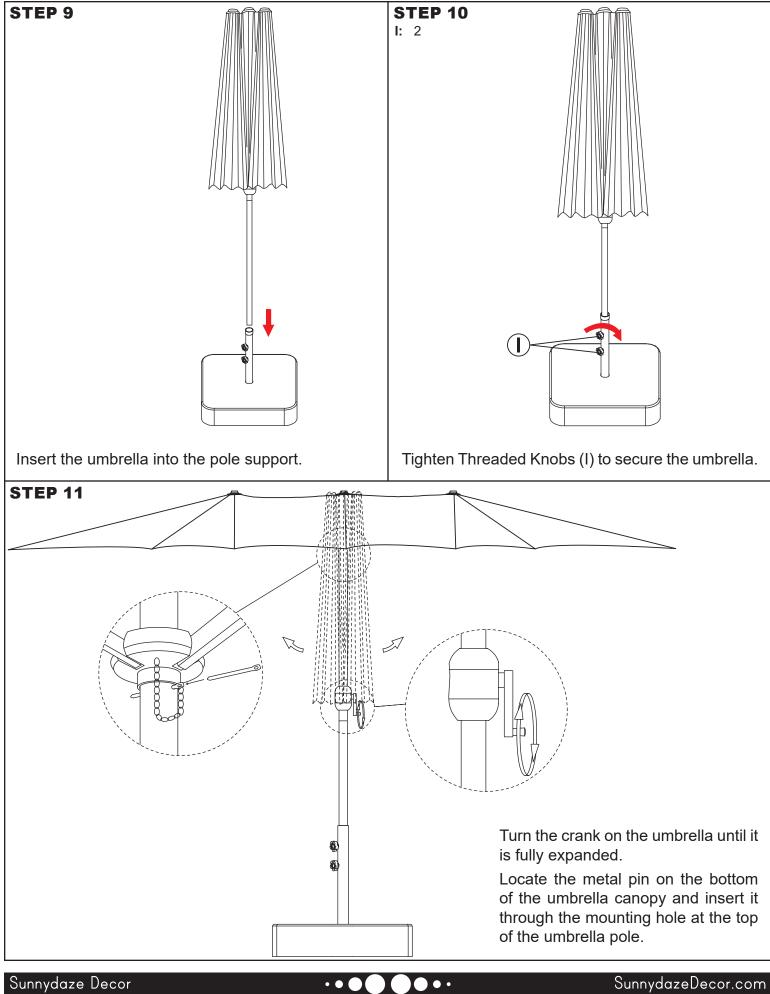
RX-T001



RX-T001



Sunnydaze Decor



RX-T001

10/2021

Cleaning & Maintenance

X DO NOT USE BLEACH

 \otimes do not use a pressure washer

BASIC CARE

All fabrics will eventually fade from sun exposure. However, it is possible to maintain an umbrella's color for years to come by covering it with an umbrella cover and storing it indoors when not in use.

Always close the umbrella when not in use. Secure the sewn-on ties to prevent uplift

Do not use bleach, solvents or abrasive cleaners on this product.

Before putting into storage or covering, ensure the entire unit is clean and fully dry. Moisture may cause mold and mildew growth on the canopy fabric and may cause the frame to rust.

During adverse weather conditions and winter, store your offset umbrella inside under a suitable cover.

METAL FRAME

Wipe the frame down using a soft cloth, warm water and mild soap; rinse thoroughly and dry.

If the painted finish should become chipped or scratched exposing bare metal, clean the surface thoroughly and treat with a suitable touch-up paint.

Periodically use a suitable lubricant or water displacer on bolts and joints and check the frame for water build-up and empty if present.

Periodically check the tightness of any bolts or fixings — re-tighten hardware as required.

CANOPY FABRIC

Brush or vacuum loose dust, dirt and debris from the canopy. To clean the fabric, use a weak solution of warm water and washing powder or laundry detergent. Rinse fabric thoroughly and allow to air dry thoroughly. Always test cleaning solutions on a small area first to ensure suitability. Do not use bleach, acid, solvents or abrasive cleaners on the fabric.

WARNING: THE ONE-YEAR WARRANTY DOES NOT COVER DAMAGES OR DEFECTS CAUSED BY THE APPLICATION OF CHEMICAL TREATMENTS, PROTECTIVE COATINGS, OR TOUCH-UP PAINT.

Troubleshooting

Canopy will not open?

Inspect the ribs beneath the canopy to ensure they are not crossed. Carefully, and gently uncross the ribs and the canopy should open as intended by turning the crank.

Umbrella seems unstable?

The base of the umbrella must be weighted down at all times. Using the umbrella without weights can result in serious injury and/or property damage.

Any modification to the product or failure to follow recommended care will void the product warranty.

AWARNING!

Manufacturer and seller expressly disclaim any and all liability from personal injury, property damage or loss, whether direct or indirect, or incidental, resulting from the incorrect attachment, improper use, inadequate maintenance, or neglect of this product.

Sunnydaze Decor

••••••